

INDEPENDENT AUDITORS' REPORT

To
The Board of Directors of
Diamines and Chemicals Limited

Report on the Audit of Standalone Annual Financial Results

Opinion

We have audited the accompanying standalone annual financial results of Diamines and Chemicals Limited (hereinafter referred to as the "Company") for the year ended March 31, 2023, attached herewith, being submitted by the Company pursuant to the requirement of Regulation 33 of the SEBI (Listing Obligations and Disclosure Requirements) Regulations, 2015, as amended ("Listing Regulations").

In our opinion and to the best of our information and according to the explanations given to us, the aforesaid standalone annual financial results:

- (i) are presented in accordance with the requirements of Regulation 33 of the Listing Regulations in this regard; and
- (ii) give a true and fair view in conformity with the recognition and measurement principles laid down in the applicable accounting standards, and other accounting principles generally accepted in India, of net profit and other comprehensive income and other financial information of the Company for the year ended March 31, 2023.

Basis for Opinion

We conducted our audit in accordance with the Standards on Auditing (SAs) specified under section 143(10) of the Companies Act, 2013 ("Act"). Our responsibilities under those Standards are further described in the Auditors' Responsibilities for the Audit of the Standalone Annual Financial Results section of our report. We are independent of the Company in accordance with the Code of Ethics issued by the Institute of Chartered Accountants of India together with the ethical requirements that are relevant to our audit of the financial statements under the provisions of the Companies Act, 2013 and the Rules thereunder, and we have fulfilled our other ethical responsibilities in accordance with these requirements and the Code of Ethics. We believe that the audit evidence obtained by us is sufficient and appropriate to provide a basis for our opinion.

Management's Responsibilities for the Standalone annual financial results

These standalone annual financial results have been prepared on the basis of the standalone annual financial statements. The Company's Board of Directors is responsible for the preparation and presentation of these annual financial results that give a true and fair view of the net profit and other comprehensive income and other financial information of the Company in accordance with the Indian Accounting Standards prescribed under Section 133 of the Act read with relevant rules issued thereunder and other accounting principles generally accepted in India and in compliance with Regulation 33 of the Listing Regulations. The Board of Directors of the company is responsible for maintenance of adequate accounting records in accordance with the provisions of the Act for safeguarding of the assets of the Company and for preventing and detecting frauds and other

irregularities; selection and application of appropriate accounting policies; making function and a n t s estimates that are reasonable and prudent; and the design, implementation and maintenance of adequate internal financial controls, that were operating effectively for ensuring accuracy and completeness of the accounting records, relevant to the preparation and presentation of the standalone annual financial results that give a true and fair view and are free from material misstatement, whether due to fraud or error.

In preparing the standalone annual financial results, the Board of Directors of the Company is responsible for assessing the ability of the Company to continue as a going concern, disclosing, as applicable, matters related to going concern and using the going concern basis of accounting unless the Board of Directors either intends to liquidate the Company or to cease operations, or has no realistic alternative but to do so.

The Board of Directors of the Company is also responsible for overseeing the Company's financial reporting process.

Auditors' Responsibilities for the Audit of the Standalone annual financial results

Our objectives are to obtain reasonable assurance about whether the standalone annual financial results as a whole are free from material misstatement, whether due to fraud or error, and to issue an auditors' report that includes our opinion. Reasonable assurance is a high level of assurance but is not a guarantee that an audit conducted in accordance with SAs will always detect a material misstatement when it exists. Misstatements can arise from fraud or error and are considered material if, individually or in the aggregate, they could reasonably be expected to influence the economic decisions of users taken on the basis of these standalone annual financial results.

As part of an audit in accordance with SAs, we exercise professional judgment and maintain professional skepticism throughout the audit. We also:

- Identify and assess the risks of material misstatement of the standalone annual financial results,
 whether due to fraud or error, design and perform audit procedures responsive to those risks,
 and obtain audit evidence that is sufficient and appropriate to provide a basis for our opinion. The
 risk of not detecting a material misstatement resulting from fraud is higher than for one resulting
 from error, as fraud may involve collusion, forgery, intentional omissions, misrepresentations, or
 the override of internal control.
- Obtain an understanding of internal control relevant to the audit in order to design audit
 procedures that are appropriate in the circumstances. Under Section 143(3) (i) of the Act, we are
 also responsible for expressing our opinion on whether the company has adequate internal
 financial controls with reference to standalone financial statements in place and the operating
 effectiveness of such controls.
- Evaluate the appropriateness of accounting policies used and the reasonableness of accounting estimates and related disclosures made by the Board of Directors.
- Conclude on the appropriateness of the Board of Directors use of the going concern basis of
 accounting and, based on the audit evidence obtained, whether a material uncertainty exists
 related to events or conditions that may cast significant doubt on the ability of the Company to
 continue as a going concern. If we conclude that a material uncertainty exists, we are required to
 draw attention in our auditors' report to the related disclosures in the standalone annual financial
 results or, if such disclosures are inadequate, to modify our opinion. Our conclusions are based
 on the audit evidence obtained up to the date of our auditors' report. However, future events or
 conditions may cause the Company to cease to continue as a going concern.

06237W/W100829

• Evaluate the overall presentation, structure and content of the standalone and all famous Preducts, t a n t s including the disclosures, and whether the financial results represent the underlying transactions and events in a manner that achieves fair presentation.

We communicate with those charged with governance of the Company regarding, among other matters, the planned scope and timing of the audit and significant audit findings, including any significant deficiencies in internal control that we identify during our audit.

We also provide those charged with governance with a statement that we have complied with relevant ethical requirements regarding independence, and to communicate with them all relationships and other matters that may reasonably be thought to bear on our independence, and where applicable, related safeguards.

Other Matter

The Standalone annual financial results include the results for the quarter ended March 31, 2023 being the balancing figures between the audited figures in respect of the full financial year and the published unaudited year to date figures up to the third quarter of the current financial year which were subjected to limited review by us.

For K C Mehta & Co LLP Chartered Accountants

Firm's Registration No. 106237W/W100829

Shripal Shah Partner

Membership No. 114988

UDIN: 23114988BGWMY01826

Place: Vadodara Date: May 08, 2023



CIN: L24110GJ1976PLC002905

Registered Office: Plot No.13 P.C.C. Area, P.O.Petrochemicals, Dist. Vadodara 391346(Gujarat)

Phone: 0265-3920200 Fax: 0265-2230218

Email: info@dacl.co.in Website: www.dacl.co.in

PART 1: STATEMENT OF AUDITED STANDALONE FINANCIAL RESULTS FOR THE QUARTER AND YEAR ENDED 31ST MARCH, 2023

(₹ in Lakhs)

| | | Quarter ended | | | Year ended | |
|---|---|---------------------|------------------------|---------------------|---------------------|---------------------|
| Particu | Particulars | 31st March, 2023 | 31st December, 2022 | 31st March, 2022 | 31st March, 2023 | 31st March, 2022 |
| | | Audited | Unaudited | Audited | Audited | Audited |
| Y Davano | e from Operations | 3,569.04 | 2,486,79 | 2,030.26 | 11,055.86 | 6,610.68 |
| Il Other In | | 98.67 | 54.13 | 55.46 | 274.83 | 182.17 |
| | ncome (I+II) | 3.667.71 | 2,540,92 | 2,085,72 | 11,330.69 | 6,792.85 |
| IV Expense | | | | | | |
| CONTRACTOR OF THE PROPERTY OF | at of Material Consumed | 1,838.85 | 742.23 | 266.86 | 3,325,00 | 1,915.00 |
| | inges in Inventories of Finished Goods and Work-in-progress | (349.21) | (126.78) | 210.34 | (545.31) | 169.92 |
| | ployee Benefit Expenses | 221.09 | 257.65 | 225.72 | 973.07 | 835.65 |
| (d) Find | ance Costs | 4.91 | 3.55 | 1.57 | 14.47 | 8.55 |
| (e) Dep | preciation and amortisation expense | 43.35 | 41.22 | 38.43 | 170.68 | 166.80 |
| (f) Othe | er Expenses | 600.68 | 401.29 | 371.45 | 1,726.50 | 1,486.22 |
| Total F. | xpenses | 2,359.67 | 1,319.16 | 1,114.37 | 5,664.41 | 4,582,14 |
| V Profit b | pefore tax (III-IV) | 1,308.04 | 1,221.76 | 971.35 | 5,666.28 | 2,210.71 |
| VI Tax Ex | pense: | | | | | 1 |
| (a) Ci | urrent Tax | 323.15 | 309.45 | 238.45 | 1,425.57 | 575.56 |
| (b) Ta | ax relating to earlier years | - | 7.98 | 6.85 | 7.98 | 11.37 |
| (c) De | eferred Tax | 1.93 | 6.03 | 9.91 | 10.78 | (48.57 |
| Total ta | ex expenses | 325.08 | 323.46 | 255.21 | 1,444.33 | 538.36 |
| VII Profit fo | or the period (V-VI) | 982.96 | 898.30 | 716.14 | 4,221,95 | 1,672.35 |
| A. Item | Comprehensive Income (OCI) as that will not be reclassified subsequently to profit or loss acasurement gain/(loss) on the Defined Benefit Plans | 0.03 | - | 13.05 | 4.66 | 21.18 |
| 147 400000000000000000000000000000000000 | in/(Loss) on measuring equity instruments at Fair Value | | | | 1 | |
| 2 1 1 1 1 1 1 1 1 1 1 1 1 1 1 1 1 1 1 1 | ried through Other Comprehensive Income (FVTOCI) | (110.89) | (12.19) | 56.01 | (209.50) | 349.21 |
| | come tax | 12.68 | 1.39 | (8.64) | 22.22 | (44.23 |
| _ | is that will be reclassified subsequently to profit or loss | - | - | • | | |
| | omprehensive Income for the period (VII+VIII) | 884.78 | 887.50 | 776.56 | 4,039.33 | 1,998.51 |
| | Equity Share Capital (Face Value of ₹ 10 each) | 978.32 | 978.32 | 978.32 | 978.32 | 978.32 |
| XI Other E | C/#170# | | | | 12,510.69 | 9,045.92 |
| | gs per equity share (Face Value of ₹ 10 each) - (not annualised) | 100 000 | at me | nie war | 44.00 | 22 |
| Basic (| | 10.05 | 9.18 | 7.32 | 43.15 | 17.09 |
| Diluted | (₹) | 10.04 | 9.18 | 7.32 | 43.12 | 17.09 |





DIAMINES AND CHEMICALS LIMITED

CIN: 1.24110GJ1976PLC002905

Registered Office: Plot No.13 P.C.C. Area, P.O.Petrochemicals, Dist. Vadodara 391346(Gujarat)

Phone: 0265-3920200 Fax: 0265-2230218


Email: info@dacLco.iu Website: www.dacl.co.in

PART II: STATEMENT OF AUDITED STANDALONE ASSETS AND LIABILITIES AS AT 31ST MARCH, 2023

(₹ in Lakhs)

| Particulars | As at 31st March, 2023 | As at 31st March, 2022 | |
|--|------------------------|---------------------------|--|
| | Audited | Audited | |
| ASSETS | | | |
| Non-current Assets | | | |
| (a) Property, Plant and Equipment and Intangible Assets | | | |
| (i) Property, Plant and Equipment and untangible Assets | 2.687.82 | 3,753.01 | |
| All the state of t | 0.97 | 2.01 | |
| (ii) Intangible assets | 2.139.30 | 187.96 | |
| (b) Capital work-in-progress | 2,139.30 | 107.70 | |
| (c) Financial Assets | | | |
| (i) Investments | 1.345.24 | 20.00 | |
| (A) Investment in Subsidiary | 0.35 | 0.09 | |
| (B) Investments In Associate | 1.330.28 | 1.266.73 | |
| (C) Other Investments | 386.26 | 1,200.73 | |
| (ii) Others | 358.61 | 438.54 | |
| (d) Other non-current assets | | | |
| Total Non-current Assets | 8,248.83 | 5,670.03 | |
| Current Assets | 1,002.47 | 229.72 | |
| (a) Inventories | 1,683.47 | 229.12 | |
| (b) Financial Assets | 2 202 12 | 100161 | |
| (i) Trade Receivables | 2,289.13 | 1,001.61 | |
| (ii) Cash and Cash Equivalents | 257.69 | 85.10 | |
| (iii) Other Bank Balances | 2,437.88 | 3,947.22 | |
| (iv) Others | 21.06 | | |
| (c) Current Tax Assets (Net) | 80.43 | 45.46 | |
| (d) Other current assets | 124.89 | 80.39 | |
| Total Current Assets | 6,894.55 | 5,389.50 | |
| TOTAL ASSETS | 15,143.38 | 11,059.53 | |
| EQUITY AND LIABILITIES | | | |
| Equity | | | |
| (a) Equity Share Capital | 978.32 | 978.32 | |
| (b) Other Equity | 12,510.69 | 9,045.92 | |
| Total Equity | 13,489.01 | 10,024.24 | |
| Liabilities | | | |
| (1) Non-current Liabilities | | | |
| (a) Provisions | 47.71 | 40.19 | |
| (b) Deferred Tax Liabilities (Net) | 342,94 | 354.35 | |
| Total Non-current liabilities | 390.65 | 394.54 | |
| (2) Current liabilities | | | |
| (a) Financial Liabilities | | | |
| (i) Trade Payables | #15 (A) (A) | | |
| (A) due to micro enterprises and small enterprises | 30.54 | 0.98 | |
| (B) due to other than micro enterprises and small enterprises | 725.41 | 237.42 | |
| (ii) Other financial liabilities | 367.08 | 191.26 | |
| (b) Other current liabilities | 104.85 | 178.69 | |
| (c) Provisions | 35.84 | 32.40 | |
| Total Current Liabilities | 1,263.72 | 640.75 | |
| Total Liabilities | 1,654.37 | 1,035.29 | |
| TOTAL EQUITY AND LIABILITIES | 15,143.38 | 11,059.53 | |





CIN: L24110GJ1976PLC002905

Registered Office: Plot No.13 P.C.C. Area, P.O.Petrochemicals, Dist. Vadodara 391346(Gujarat)

Email: info@dacl.co.in Website: www.dacl.co.in

PART III: STATEMENT OF AUDITED STANDALONE CASH FLOWS FOR THE YEAR ENDED 31ST MARCH, 2023

(₹ in Lakhs)

| | | For the very ended | For the year ended |
|--------|---|--|--------------------|
| | Particulars | For the year ended 31st March, 2023 | 31st March, 2022 |
| A | CASH FLOW FROM OPERATING ACTIVITIES | | |
| | Net Profit/(Loss) before tax | 5,666.28 | 2,210.71 |
| | Adjustments for: | | |
| | Depreciation / Amortisation / Impairment of Property, Plant and Equipment and | 1 | |
| | Intangible Assets | 170.68 | 192.53 |
| | Loss on Slump sale | - | 59.76 |
| | Dividend Income | (15.99) | (8.10) |
| | Interest Income | (205.56) | (162.73) |
| | Finance Costs | 14.47 | 8.55 |
| | (Profit)/Loss on sale of Property, Plant and Equipment | 9.61 | 3.10 |
| | Unrealised Loss/(Gain) on Foreign Exchange | (9.70) | (0.11) |
| | Provision for Doubtful Receivables/Advances/Sundry balances written off | 0.50 | 0.80 |
| | Provision/Advances/Sundry Balances written back | (0.68) | (8.55) |
| | | 5,629.61 | 2,295.96 |
| | Operating Profit/(Loss) before changes in working capital | 3,029.01 | 2,293,90 |
| | Adjustment for (Increase)/Decrease in Operating Assets | (1 20E 52) | (50.36) |
| | Trade Receivables | (1,287.52) | (58.36) |
| | Inventories | (1,453.07) | 1,024.44 |
| | Financial Assets and Other Assets | (66.07) | 28.75 |
| | Long-term Loans and Advances and Other Non-current Assets | (368.13) | (29.28) |
| | Adjustment for Increase/(Decrease) in Operating Liabilities | | |
| | Trade Payables | 527.26 | (48.13) |
| | Other Financial Liabilities | 175.82 | 4.09 |
| | Other Liabilities and provisions | (62.89) | 134.97 |
| | Cash flow from operations after changes in working capital | 3,095.01 | 3,352.44 |
| | Net Direct Taxes (Paid)/Refunded | (1,464.40) | (621.02) |
| | Net Cash Flow from/(used in) Operating Activities | 1,630.61 | 2,731.42 |
| B. | CASH FLOW FROM INVESTING ACTIVITIES | | |
| D. | Interest Received | 205.56 | 162.73 |
| | Dividend Received | 15.99 | 8.10 |
| | | | |
| | Purchase of Equity Instruments | (277.07) | (325.09) |
| | Sale of Equity Instruments | 8.75 | 14.16 |
| | Investment in Subsidiary (Refer Note no. 5) | (1,325.23) | (15.00) |
| | Purchase of Property, Plant and Equipment, Intangible assets including CWIP & | | |
| | Capital Advances | (2,319.31) | (1,497.12) |
| | Sale of Property, Plant and Equipment (Refer Note no. 5) | 1,325.40 | 224.21 |
| | Bank Balances not considered as Cash and Cash Equivalents | 1,509.35 | (736.07) |
| | Net Cash Flow from/(used in) Investing Activities | (856.56) | (2,164.08) |
| C. | CASH FLOW FROM FINANCING ACTIVITIES | | |
| | Finance Costs | (14.47) | (8.55) |
| | Payment of Dividend & Tax on Dividend | (586.99) | (489.16) |
| | Increase / (Decrease) in Current Borrowings | (300.27) | (30.24) |
| | Net Cash Flow from/(used in) Financing Activities | (601.46) | (527.95) |
| | The Casa Flow Home (asee ta) Financiag Activities | (0.1110) | |
| | Net Increase/ (Decrease) in Cash and Cash Equivalents | 172.59 | 39.39 |
| | Cash & Cash Equivalents at beginning of period (see Note 1) | 85.10 | 45.71 |
| | Cash and Cash Equivalents at end of period (see Note 1) | 257.69 | 85.10 |
| lotes: | | | |
| 1 | Cash and Cash equivalents comprise of: | | |
| • | Cash on hand | 0.21 | 0.52 |
| | | A CONTRACTOR OF THE PARTY OF TH | |
| | Balance with Banks | 257.48 | 84.58 |
| | Cash and Cash equivalents The above Statement of Cash Flows has been prepared under the "Indirect Method" as | 257.69 | 85.10 |

The above Statement of Cash Flows has been prepared under the "Indirect Method" as set out in the Indian Accounting Standard 7 - "Statement of Cash Flows".



CIN: L24110GJ1976PLC002905

Registered Office: Plot No.13 P.C.C. Area, P.O.Petrochemicals, Dist. Vadodara 391346(Gujarat)

Phone: 0265-3920200 Fax: 0265-2230218 Email: info@dacLco.in Website: www.dacl.co.in

Notes :

- 1 The above audited standalone financial results have been prepared in accordance with the Indian Accounting Standards specified under Section 133 of the Companies Act, 2013.
- 2 The above audited standalone financial results have been reviewed by the Audit Committee and approved by the Board of Directors of the Company in its meeting held on 08th May, 2023. These standalone financial results have been audited by Statutory Auditors as required under Regulation 33 of the SEBI (Listing Obligations and Disclosure Requirements) Regulations, 2015, as amended.
- 3 The Company has only one reportable segment i.e. Speciality Chemicals.
- 4 Figures for the quarters ended 31st March, 2023 and 31st March, 2022 as reported in these financial results are balancing figures between the audited figures in respect of the full financial year and published year to date reviewed figures up to third quarter of the relevant financial year.
- 5 During the year, the Company has transferred Industrial Plot (Leaschold Land and Building) situated at Dahej. Ankleshwar aggregating to ₹1325.23 Lakhs to Wholly Owned Subsidiary Company. The Company has received 1% Optionally Convertible Non-Cumulative Redeemable Preference Shares ("OCRPS") in two series viz. Series A: 66,26,160 Preference shares of 15 years and Series B: 66,26,160 Preference shares of 20 years, of ₹10 each at par, towards sales consideration.
- 6 The Board of Directors of the Company has recommended a Final Dividend @ 30 % i.e. Rs. 3 per equity share of Rs. 10/- each for the financial year ended 31st March, 2023.

7 Figures of corresponding previous year/period(s) have been regrouped /rearranged wherever necessary, to make them comparable.

By order of the Board of Directors For Diamines and Chemicals Limited

DIN: 00073907

Place: Mumbai Date: 8th May, 2023

Firm Regn. No.
106237W/W100819



INDEPENDENT AUDITORS' REPORT

To
The Board of Directors of
Diamines and Chemicals Limited

Report on the Audit of Consolidated Annual Financial Results

Opinion

We have audited the accompanying Consolidated annual financial results of **Diamines and Chemicals Limited** (hereinafter referred to as the "the Holding Company") and its subsidiary (Holding Company and its subsidiary together referred to as "the Group") and its associate for the quarter and year ended March 31, 2023 (the "Statement"), attached herewith, being submitted by the Holding Company pursuant to the requirement of Regulation 33 of the SEBI (Listing Obligations and Disclosure Requirements) Regulations, 2015, as amended ("Listing Regulations").

In our opinion and to the best of our information and according to the explanations given to us, the aforesaid consolidated financial results:

(i) include the annual financial results of the following component entities:

| Sr. No. | Name of the Entity | Relationship | |
|---------|------------------------------|---------------------------|--|
| 1 | DACL Fine Chem Limited | a wholly owned subsidiary | |
| 2 | KLJ Organic Diamines Limited | Associate | |

- (ii) are presented in accordance with the requirements of Regulation 33 of the Listing Regulations in this regard; and
- (iii) give a true and fair view in conformity with the recognition and measurement principles laid down in the applicable accounting standards, and other accounting principles generally accepted in India, of net profit and other comprehensive income and other financial information of the Group for the quarter and year ended March 31, 2023.

Basis for Opinion

We conducted our audit in accordance with the Standards on Auditing (SAs) specified under section 143(10) of the Companies Act, 2013 ("Act"). Our responsibilities under those Standards are further described in the Auditor's Responsibilities for the Audit of the Consolidated Financial Results section of our report. We are independent of the Group and its associate in accordance with the Code of Ethics issued by the Institute of Chartered Accountants of India together with the ethical requirements that are relevant to our audit of the financial statements under the provisions of the Companies Act, 2013 and the Rules thereunder, and we have fulfilled our other ethical responsibilities in accordance with these requirements and the Code of Ethics. We believe that the audit evidence obtained by us, is sufficient and appropriate to provide a basis for our opinion.





Management's Responsibilities for the Consolidated annual financial results

These Consolidated annual financial results have been prepared on the basis of consolidated annual financial statements. The Holding Company's Board of Directors is responsible for the preparation and presentation of these consolidated annual financial results that give a true and fair view of the net profit and other comprehensive income and other financial information of the group including its associate in accordance with the Indian Accounting Standards prescribed under Section 133 of the Act read with relevant rules issued thereunder and other accounting principles generally accepted in India and in compliance with Regulation 33 of the Listing Regulations. The respective Board of Directors of the companies included in the Group and of its associate are responsible for maintenance of adequate accounting records in accordance with the provisions of the Act for safeguarding of the assets of the Group and its associate and for preventing and detecting frauds and other irregularities; selection and application of appropriate accounting policies; making judgments and estimates that are reasonable and prudent; and the design, implementation and maintenance of adequate internal financial controls, that were operating effectively for ensuring accuracy and completeness of the accounting records, relevant to the preparation and presentation of the Consolidated annual financial results that give a true and fair view and are free from material misstatement, whether due to fraud or error, which have been used for the purpose of preparation of the consolidated annual financial results by the Directors of the Holding Company, as aforesaid.

In preparing the Consolidated annual financial results, the respective Board of Directors of the Companies included in the Group and of its associate are responsible for assessing the ability of the Group and of its associate to continue as a going concern, disclosing, as applicable, matters related to going concern and using the going concern basis of accounting unless the Board of Directors either intends to liquidate the Group or to cease operations, or has no realistic alternative but to do so.

The respective Board of Directors of the Companies included in the Group and of its associate are also responsible for overseeing the financial reporting process of the Group and of its associate.

Auditors' Responsibilities for the Audit of the Consolidated annual financial results

Our objectives are to obtain reasonable assurance about whether the Consolidated annual financial results as a whole are free from material misstatement, whether due to fraud or error, and to issue an auditors' report that includes our opinion. Reasonable assurance is a high level of assurance, but is not a guarantee that an audit conducted in accordance with SAs will always detect a material misstatement when it exists. Misstatements can arise from fraud or error and are considered material if, individually or in the aggregate, they could reasonably be expected to influence the economic decisions of users taken on the basis of these Consolidated annual financial results.

As part of an audit in accordance with SAs, we exercise professional judgment and maintain professional skepticism throughout the audit. We also:

Identify and assess the risks of material misstatement of the Consolidated annual financial results,
whether due to fraud or error, design and perform audit procedures responsive to those risks, and obtain
audit evidence that is sufficient and appropriate to provide a basis for our opinion. The risk of not detecting
a material misstatement resulting from fraud is higher than for one resulting from error, as fraud may
involve collusion, forgery, intentional omissions, misrepresentations, or the override of internal control.

- Obtain an understanding of internal control relevant to the audit in order to design audit procedures that
 are appropriate in the circumstances. Under Section 143(3) (i) of the Act, we are also responsible for
 expressing our opinion on whether the entities included in the Group and its associate, which are
 companies incorporated in India, has adequate internal financial controls with reference to consolidated
 financial statements in place and the operating effectiveness of such controls.
- Evaluate the appropriateness of accounting policies used and the reasonableness of accounting estimates and related disclosures made by the Board of Directors.
- Conclude on the appropriateness of the Board of Directors use of the going concern basis of accounting and, based on the audit evidence obtained, whether a material uncertainty exists related to events or conditions that may cast significant doubt on the ability of the Group and its associate to continue as a going concern. If we conclude that a material uncertainty exists, we are required to draw attention in our auditors' report to the related disclosures in the Consolidated annual financial results or, if such disclosures are inadequate, to modify our opinion. Our conclusions are based on the audit evidence obtained up to the date of our auditors' report. However, future events or conditions may cause the Group and its associate to cease to continue as a going concern.
- Evaluate the overall presentation, structure and content of the Consolidated annual financial results, including the disclosures, and whether the financial results represent the underlying transactions and events in a manner that achieves fair presentation.
- Obtain sufficient appropriate audit evidence regarding the financial results/financial information of the
 entities within the Group and its associate to express an opinion on the consolidated Financial Results.
 We are responsible for the direction, supervision and performance of the audit of financial information of
 entities included in the consolidated financial results of which we are the independent auditors. We
 remain solely responsible for our audit opinion.

We communicate with those charged with governance of the Holding Company regarding, among other matters, the planned scope and timing of the audit and significant audit findings, including any significant deficiencies in internal control that we identify during our audit.

We also provide those charged with governance with a statement that we have complied with relevant ethical requirements regarding independence, and to communicate with them all relationships and other matters that may reasonably be thought to bear on our independence, and where applicable, related safeguards.

We also performed procedures in accordance with the circular issued by the SEBI under Regulation 33(8) of the Listing Regulations, as amended, to the extent applicable.





Chartered Accountants

Other Matters

(i) We have audited the financial results of wholly owned subsidiary included in these consolidated financial results, whose financial results for the quarter and year ended March 31, 2023 reflect as follows:

(₹ in Lakhs)

| Particulars | Quarter ended March 31,2023 | Year ended March 31, 2023 |
|-------------------------------------|-----------------------------|---------------------------|
| Total Assets | 1,330.93 | 1,330.93 |
| Total Revenues | Nil | Nil |
| Total Net profit/(loss) after tax | (17.67) | (23.44) |
| Total Comprehensive Income | (17.67) | (23.44) |
| Total Cash Inflow / (Outflow) (net) | (4.93) | (11.86) |

(ii) The consolidated financial results also include the Group's proportionate share of net loss after tax, and total comprehensive income for the quarter and year ended March 31, 2023 as mentioned below, in respect of 1 associate based on their financial statements which have not been audited by us. As explained to us, the financial information of associate has not been reviewed/audited by their auditors till the date of this report and the same has been furnished to us by the management of the holding company duly certified. According to the information and explanations given to us by the management, the financial information of an associate is not material to the Group.

(₹ in Lakhs)

| Particulars | Quarter ended March 31, 2023 | Year ended March 31, 2023 |
|----------------------------|------------------------------|---------------------------|
| Total net profit after tax | Nil | (0.35) |
| Total Comprehensive Income | Nil | (0.35) |

(iii) The Consolidated annual financial results include the results for the quarter ended March 31, 2023 being the balancing figures between the audited figures in respect of the full financial year and the published unaudited year to date figures up to the third quarter of the current financial year which were subjected to limited review by us.

Our opinion on the Statement is not modified in respect of these matters.

For K C Mehta & Co LLP Chartered Accountants

Firm's Registration No. 106237W/W100829

Shripal Shah

Partner Membership No. 114988

UDIN: 23114988BGWMYP9265

Place: Vadodara Date: May 08, 2023



CIN: L24110GJ1976PLC002905

Registered Office: Plot No.13 P.C.C. Area, P.O.Petrochemicals, Dist. Vadodara 391346(Gujarat)

Phone: 0265-3920200 Fax: 0265-2230218 Email: info@dacl.co.in Website: www.dacl.co.in


PART 1: STATEMENT OF AUDITED CONSOLIDATED FINANCIAL RESULTS FOR THE QUARTER AND YEAR ENDED 31ST MARCH, 2023

(7 in Lakhs) Quarter ended Year ended 31st March. 31st December. 31st March, 31st March, 31st March. Particulars 2023 2023 2022 2022 2022 Audited Audited Audited Unaudited Audited Revenue from Operations 3,569.04 2,486.79 2,030.26 11,055.86 6,610.68 274.65 98.49 54.13 55.46 182.17 п Other Income Total Income (I+II) 2,085.72 11,330,51 Ш 3.667.53 2,540,92 6,792.85 Expenses: (a) Cost of Material Consumed 1.838.85 742.23 266.86 3.325.00 1.915.00 (b) Changes in Inventories of Finished Goods and Work-in-progress (545.31) (349.21) (126.78)210.34 169 92 (c) Employee Benefit Expenses 222.38 257.65 225.72 974.36 835.65 (d) Finance Costs 1.57 14.47 8.55 491 3 55 (e) Depreciation and amortisation expense 178.27 47.10 45.05 38.43 166.80 1,748.68 (f) Other Expenses 620.93 402.35 371.56 1,487.21 2,384.96 1,324.05 1,114.48 5,695.47 4,583.13 Total Expenses Profit before tax (III-IV) 5,635.04 2,209.72 1,282.57 971.24 1,216.87 VI Tax Expense: (a) Current Tax 238.45 1,425.57 575.56 323.15 309.45 (b) Tax relating to earlier years 7.98 11.37 7.98 6.85 (c) Deferred Tax 1.93 6.03 9.91 10.78 (48.57)323.46 255.21 1,444.33 538.36 325.08 Total tax expenses Profit for the Period before Share of Profit/ (Loss) of Associate VII 957.49 893.41 716.03 4,190.71 1,671.36 VIII Share of Profit (Loss) of Associate (0.35)Net Profit after taxes and Share of Profit (Loss) of Associate (VII+VIII) 957.49 893.41 716.03 4,190.36 1,671.36 X Other Comprehensive Income (OCI) A. Items that will not be reclassified subsequently to profit or loss i. Remeasurement gain/(loss) on the Defined Benefit Plans 13.05 21.18 0.03 4.66 ii. Gain/(Loss) on measuring equity instruments at Fair Value carried through Other Comprehensive Income (FVTOCI) (110.89)(12.19)56.01 (209.50)349.21 iii. Income tax 12.68 1.39 (8.64)22.22 (44.23)B. Items that will be reclassified subsequently to profit or loss 859.31 4,007.74 XI Total Comprehensive Income for the period (IX+X) 882.61 776.45 1,997,52 Profit for the period attributable to: - Owners of the Company 893.41 1,671.36 957 49 4.190.36 716.03 Non-controlling interests Other comprehensive income for the period 326.16 Owners of the Company (98.18)(10.80)60.42 (182.62)Non-controlling interests Total comprehensive income for the period Owners of the Company 859.31 882,61 776.45 4,007.74 1,997.52 Non-controlling interests Paid-up Equity Share Capital (Face Value of ₹ 10 each) 978.32 978.32 978.32 978.32 978.32 12474.22 9041.05 XI Other Equity Earnings per equity share (Face Value of ₹ 10 each) - (not annualised) Basic (9.79 9.13 7.32 42.84 17.08

9.78



Diluted (₹)



7.32

42.80

9.13

17.08

CIN: L24110GJ1976PLC002905

Registered Office: Plot No.13 P.C.C. Area, P.O.Petrochemicals, Dist.Vadodara 391346(Gujarat)


Phone: 0265-3920200 Fax: 0265-2230218 Email: info@dacl.co.in Website: www.dacl.co.in

PART II : STATEMENT OF AUDITED CONSOLIDATED ASSETS AND LIABILITIES AS AT 31ST MARCH, 2023

(7 in Lakhs)

| | | (< in Lakits | |
|---|------------------|--------------------|--|
| 2 0 0 | As at | As at | |
| Particulars | 31st March, 2023 | 31st March_ 2022 | |
| | Audited | Audited | |
| ASSETS | | | |
| Non-current Assets | | | |
| (a) Property, Plant and Equipment and Intangible Assets | | | |
| (i) Property, Plant and Equipment | 4,005,46 | 3,753,01 | |
| (ii) Intangible assets | 0.97 | 2.01 | |
| (b) Capital work-in-progress | 2,139.30 | 187.96 | |
| (c) Financial Assets | 2,137.30 | 167.90 | |
| (i) Investments | | | |
| (A) Investments | 1,330.28 | 1,266,73 | |
| (B) Investments accounted for using Equity Method | 1,330.20 | 0.09 | |
| (ii) Others | 386,46 | 1.89 | |
| (d) Other non-current assets | 368.33 | The second second | |
| Total Non-current Assets | 8,230,80 | 438.54 5,650.25 | |
| Total Non-Current Assets | 0.00.00 | 3,030.23 | |
| Current Assets | | | |
| (a) Inventories | 1,683.47 | 229.72 | |
| (b) Financial Assets | | | |
| (i) Trade Receivables | 2,289.13 | 1,001.61 | |
| (ii) Cash and Cash Equivalents | 261.05 | 100.33 | |
| (iii) Other Bank Balances | 2,437.88 | 3,947.22 | |
| (c) Current Tax Assets (Net) | 80.43 | 45.46 | |
| (d) Other current assets | 124,89 | 80.39 | |
| Total Current Assets | 6,876.85 | 5,404.73 | |
| TOTAL ASSETS | 15,107.65 | 11,054.97 | |
| EQUITY AND LIABILITIES | | | |
| Equity | | | |
| (a) Equity Share Capital | 978.32 | 978.32 | |
| (b) Other Equity | 12,474,22 | 9,041.05 | |
| Total Equity | 13,452,54 | 10,019.38 | |
| Total Injury | 15,455,47 | 10,017.50 | |
| Liabilities | | | |
| (1) Non-current Liabilities | | | |
| (a) Provisions | 47.71 | 40.19 | |
| (b) Deferred Tax Liabilities (Net) | 342.94 | 354.35 | |
| Total Non-current liabilities | 390.65 | 394.54 | |
| 2) Current liabilities | | | |
| n) Financial Liabilities | | | |
| (i) Trade Payables | | | |
| (A) due to micro enterprises and small enterprises | 30.54 | 0.98 | |
| (B) due to other than micro enterprises and small enterprises | 725.53 | 237.42 | |
| (ii) Other financial liabilities | 367.65 | 191.56 | |
| b) Other current liabilities | 104.90 | 178.69 | |
| c) Provisions | 35.84 | 32,40 | |
| Total Current Liabilities | 1,264,46 | 641.05 | |
| Total Liabilities | 1,655.11 | 1,035.59 | |
| TOTAL EQUITY AND LIABILITIES | 15,107.65 | 11,054.97 | |





CIN: L24110GJ1976PLC002905

Registered Office: Plot No.13 P.C.C. Area, P.O.Petrochemicals, Dist. Vadodara 391346(Gujarat)

Email: info@dacl.co.in Website: www.dacl.co.in

PART III: STATEMENT OF AUDITED CONSOLIDATED CASH FLOWS FOR THE YEAR ENDED 31ST MARCH, 2023

| | | | (₹in Lakhs) | | |
|-------|--|--|--|--|--|
| | Particulars | For the year ended 31st March, 2023 | For the year ended 31st March, 2022 | | |
| A. | CASH FLOW FROM OPERATING ACTIVITIES | | | | |
| | Net Profit/(Loss) before tax | 5,634.69 | 2,209.72 | | |
| | Adjustments for: | V | | | |
| | Depreciation / Amortisation / Impairment of Property, Plant and Equipment and | 1 | | | |
| | Intangible Assets | 178.27 | 192.53 | | |
| | Share of Loss of Associate | 0.35 | | | |
| | Loss on Slump sale | - | 59.76 | | |
| | Dividend Income | (15.99) | (8.10 | | |
| | Interest Income | (205.56) | (162.73 | | |
| | Finance Costs | 14.47 | 8.55 | | |
| | (Profit)/Loss on sale of Property, Plant and Equipment | 9.61 | 3.10 | | |
| | Unrealised Loss/(Gain) on Foreign Exchange | (9.70) | (0.1) | | |
| | Provision for Doubtful Receivables/Advances/Sundry balances written off | 0.50 | 0.80 | | |
| | Provision/Advances/Sundry Balances written back | (0.68) | (8.55 | | |
| | Operating Profit/(Loss) before changes in working capital | 5,605.96 | 2,294.97 | | |
| | Adjustment for (Increase)/Decrease in Operating Assets | • | | | |
| | Trade Receivables | (1,287.52) | (58.36 | | |
| | Inventories | (1,453.07) | 1,024.44 | | |
| | Financial Assets and Other Assets | (45.01) | 25.66 | | |
| | Long-term Loans and Advances and Other Non-current Assets | (368.13) | (29.28 | | |
| | Adjustment for Increase/(Decrease) in Operating Liabilities | (300.13) | (=>:== | | |
| | Trade Payables | 527.38 | (48.13 | | |
| | Other Financial Liabilities | 176.09 | 4.14 | | |
| | Other Liabilities and provisions | (62.85) | 134.97 | | |
| | Cash flow from operations after changes in working capital | 3,092.86 | 3,348.41 | | |
| | Income-tax paid | (1,464,40) | (621.02 | | |
| | Net Cash Flow from/(used in) Operating Activities | 1,628.46 | 2,727.39 | | |
| | | | | | |
| B. | CASH FLOW FROM INVESTING ACTIVITIES | | | | |
| | Interest Received | 205.56 | 162.73 | | |
| | Dividend Received | 15.99 | 8.10 | | |
| | Purchase of Equity Instruments | (277.07) | (325.09 | | |
| | Sale of Equity Instruments | 8.75 | 14.16 | | |
| | Purchase of Property, Plant and Equipment, Intangible assets including CWIP & | | | | |
| | Capital Advances | (2,329.03) | (1,497.12 | | |
| | Sale of Property, Plant and Equipment | 0.17 | 224.21 | | |
| | Bank Balances not considered as Cash and Cash Equivalents | 1,509.35 | (736.07 | | |
| | Net Cash Flow from/(used in) Investing Activities | (866.28) | (2,149.08 | | |
| C. | CASH FLOW FROM FINANCING ACTIVITIES | 1 | | | |
| ٠. | Finance Costs | (14.47) | (8.55 | | |
| | Payment of Dividend & Tax on Dividend | (586.99) | (489.16 | | |
| | | (386.53) | (30,24 | | |
| | Increase / (Decrease) in Current Borrowings Net Cash Flow from/(used in) Financing Activities | (601.46) | (527.95 | | |
| | The Cash Flori Humidused my Financing Activities | (601.10) | | | |
| | Net Increase/ (Decrease) in Cash and Cash Equivalents | 160.72 | 50.36 | | |
| | Cash & Cash Equivalents at beginning of period (see Note 1) | 100.33 | 49.97 | | |
| | Cash and Cash Equivalents at end of period (see Note 1) | 261.05 | 100.33 | | |
| otes: | | | | | |
| 1 | Cash and Cash equivalents comprise of: | 100 m | 0.5151 | | |
| | Cash on hand | 0.21 | 0.52 | | |
| | Balance with Banks | 260.84 | 99.81 | | |
| | Cash and Cash equivalents The above Consolidated Statement of Cash Flows has been prepared under the "Indire | 261.05 | 100.33 | | |

"Statement of Cash Flows".



CIN: L24110GJ1976PLC002905

Registered Office: Plot No.13 P.C.C. Area, P.O.Petrochemicals, Dist. Vadodara 391346(Gujarat)

Phone: 0265-3920200 Fax: 0265-2230218 Email: info@dacLco.in Website: www.dacl.co.in

Notes :

- 1 The above audited consolidated financial results have been prepared in accordance with the Indian Accounting Standards specified under Section 133 of the Companies Act, 2013.
- 2 The above audited consolidated financial results have been reviewed by the Audit Committee and approved by the Board of Directors of the Company in its meeting held on 08th May, 2023. These consolidated financial results have been audited by Statutory Auditors as required under Regulation 33 of the SEBI (Listing Obligations and Disclosure Requirements) Regulations, 2015, as amended.
- 3 The group has only one reportable segment i.e. Speciality Chemicals.
- 4 Figures for the quarters ended 31st March, 2023 and 31st March, 2022 as reported in these financial results are balancing figures between the audited figures in respect of the full financial year and published year to date reviewed figures up to third quarter of the relevant financial year.
- 5 The Board of Directors of the Holding Company has recommended a Final Dividend @ 30% i.e Rs. 3 per equity share of Rs. 10/- each for the financial year ended 31st March, 2023.
- 6 Figures of corresponding previous year/period(s) have been regrouped /rearranged wherever necessary, to make them comparable.

By order of the Board of Directors For Diamines and Chemicals Limited

EM/C

AMIN METERA

Excertive Chairman DIN: 80073907

Place: Mumbai Date: 8th May, 2023

